

T-1 3/4 (5mm) VARIABLE HEIGHT LED BOARD **INDICATOR**

Part Number: WP7113BR5.08/YD Yellow

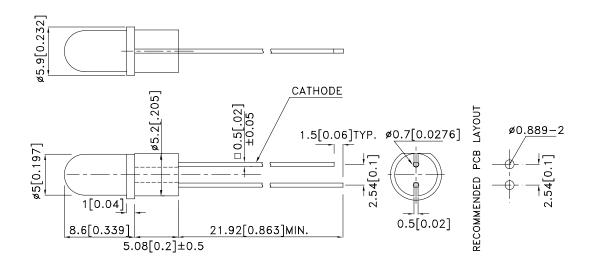
Features

- LED FIRMLY HELD BY SPACER-NO ADDITIONAL FIXTURING OR GLUEING NECESSARY.
- SUITABLE FOR BACK PANEL ILLUMINATION, CIRCUIT BOARD INDICATOR, LED INDICATOR.
- UL RATING:94V-0.
- HOUSING MATERIAL: TYPE 66 NYLON.
- RoHS COMPLIANT.

Description

The Yellow source color devices are made with Gallium Arsenide Phosphide on Gallium Phosphide Yellow Light Emitting Diode.

Package Dimensions



- 1. All dimensions are in millimeters (inches).
- 2. Tolerance is $\pm 0.25(0.01")$ unless otherwise noted.
- Lead spacing is measured where the leads emerge from the package.
 Specifications are subject to change without notice.





PAGE: 1 OF 4

ERP: 1102001481

SPEC NO: DSAF2101 **REV NO: V.3 DATE: MAY/23/2007** APPROVED: WYNEC **CHECKED: Allen Liu** DRAWN: Y.L.LI

Kingbright

Selection Guide

Part No.	Dice	Dice Lens Type Iv (mcd) [2] @ 10mA		,	Viewing Angle [1]
		,	Min.	Тур.	201/2
WP7113BR5.08/YD	Yellow (GaAsP/GaP)	YELLOW DIFFUSED	5	20	30°

Notes:

- 1. θ 1/2 is the angle from optical centerline where the luminous intensity is 1/2 the optical centerline value. 2. Luminous intensity/ luminous Flux: +/-15%.

Electrical / Optical Characteristics at TA=25°C

Symbol	Parameter	Device	Тур.	Max.	Units	Test Conditions
λpeak	Peak Wavelength	Yellow	590		nm	IF=20mA
λD [1]	Dominant Wavelength	Yellow	588		nm	IF=20mA
Δλ1/2	Spectral Line Half-width	Yellow	35		nm	IF=20mA
С	Capacitance	Yellow	20		pF	VF=0V;f=1MHz
VF [2]	Forward Voltage	Yellow	2.1	2.5	V	IF=20mA
lR	Reverse Current	Yellow		10	uA	VR = 5V

- 1.Wavelength: +/-1nm.
- 2. Forward Voltage: +/-0.1V.

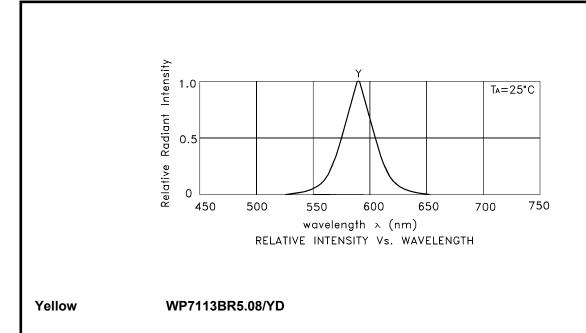
Absolute Maximum Ratings at TA=25°C

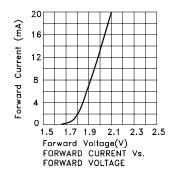
Parameter	Yellow	Units		
Power dissipation	75	mW		
DC Forward Current	30	mA		
Peak Forward Current [1]	140	mA		
Reverse Voltage	5	V		
Operating/Storage Temperature	-40°C To +85°C			
Lead Solder Temperature [2]	260°C For 3 Seconds			
Lead Solder Temperature [3]	260°C For 5 Seconds			

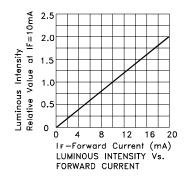
- 1. 1/10 Duty Cycle, 0.1ms Pulse Width.
- 2. 2mm below package base.
 3. 5mm below package base.

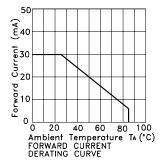
SPEC NO: DSAF2101 **REV NO: V.3** DATE: MAY/23/2007 PAGE: 2 OF 4 APPROVED: WYNEC **CHECKED: Allen Liu** DRAWN: Y.L.LI ERP: 1102001481

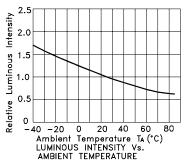
Kingbright





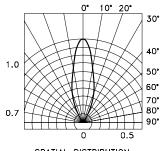






PAGE: 3 OF 4

ERP: 1102001481

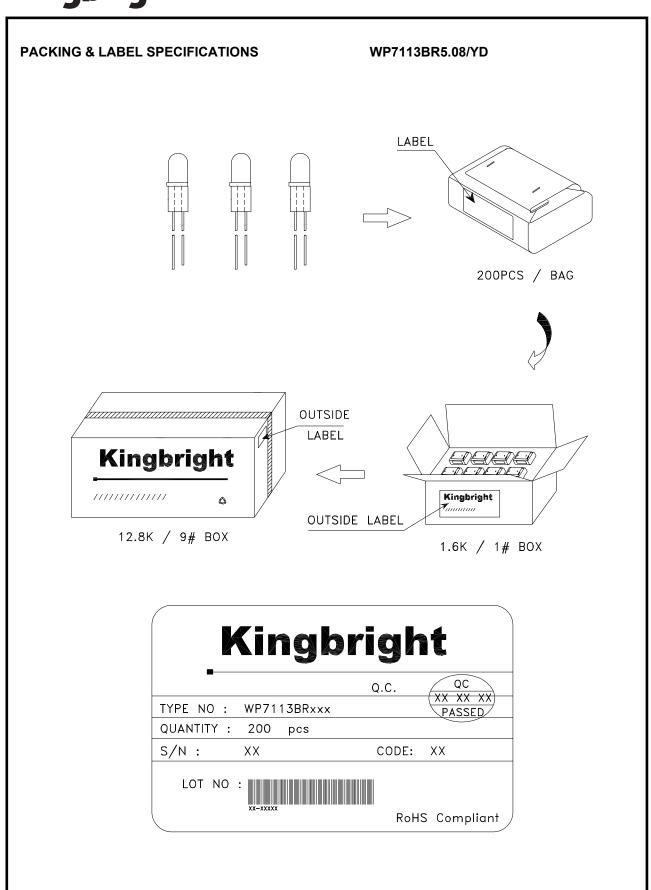


SPATIAL DISTRIBUTION

SPEC NO: DSAF2101 REV NO: V.3 DATE: MAY/23/2007

APPROVED: WYNEC CHECKED: Allen Liu DRAWN: Y.L.LI

Kingbright



SPEC NO: DSAF2101 APPROVED: WYNEC REV NO: V.3 CHECKED: Allen Liu DATE: MAY/23/2007 DRAWN: Y.L.LI PAGE: 4 OF 4 ERP: 1102001481